

Introduction to Special Purpose Strollers

Strollers make life as a parent easier – they provide a means to move your child around as you go about everyday activities. When a child has a disability, medical condition, or developmental delay, there may be specific needs or considerations that can be better met through a special purpose stroller, compared to continuing to use a stroller or pram purchased from a department type store.

Why Might a Special Purpose Stroller Suit My Child?

- Your child's current stroller does not give them enough support to maintain a good sitting position, and you want to be able to access the community with your child.
- Your child fatigues easily, has difficulty walking long distances, or it's more important for your child to conserve their energy for other activities in their day (such as playing with friends or siblings, and going to daycare/school).



The anti-escape buckle can help keep children with developing road safety skills secure.



The Pixi and Duro Strollers are designed to manage fatigue in children.

- Your child has medical equipment they need to use when in the stroller, and you need to have places on the stroller to attach this to.
- Your child has outgrown stroller options from everyday stores, but still needs support with their mobility in the community.
- Your child is still developing their safety and road awareness skills, so they need a stroller harness that they cannot open themselves to ensure their safety while out in the community.

Benefits and Features of Special Purpose Strollers:

- Very similar in design to strollers available in retail stores
- Provide additional support for sitting and posture
- Offer both forward and rear-facing seat positions
- In-built growth is available
- Easy to fold

- Seating can be adjusted as required
- Large capacity storage baskets
- Wide variety of accessories available
- Some stroller seats can be removed from the stroller base and attached to an indoor chair base. This means you only need one seat for two different uses



The BINGO Evo Stroller can be altered to face the view or you!



The BINGO Evo Stroller is growth-adjustable.



Robbie uses his BINGO Evo Stroller with his seat adjusted in tilt for more comfort.



The BINGO Evo Stroller has a COBRA Indoor Base, creating a new purpose for the same seat unit.

How to Choose a Special Purpose Stroller

- What do you need the stroller for? The first question to consider is how you'll be using the special purpose stroller. Will it be for flat indoor surfaces or rougher terrain like gravel? Do you plan to walk with your child or also go for runs? Wheel size and direction can be adjusted depending on your needs.
- Size and weight: Choose a stroller that fits your child's current size but also allows for growth. Make sure your child stays within the weight limit set by the manufacturer.
- Support and positioning options: Some special purpose strollers offer additional postural support through accessories like head, neck, trunk, and foot supports, but not all models provide the same level of support. Some strollers focus on fatigue management or safety, while others are for children needing greater postural support. For example, a child using a stroller for behaviour management may walk independently and require less support than one fully reliant on a stroller for mobility.



The Duro and Pixi Strollers are tailored to help children with fatigue management and community mobility safety needs.

• Accessory attachments: Consider whether your child has any medical equipment they will need to take with them. Only some special purpose strollers offer additional storage and attachment points for medical equipment, such as oxygen bottles, suction machines, and feeding pumps.



The BINGO Evo Stroller offers additional storage and attachment points, such as an oxygen bottle holder (left) and IV pole attachment (right).

• **Transport and lifting:** Make sure you check that you can fold, lift and transport the special purpose stroller as some pack down more compactly than others.

How to Get the Most Out of Your Trial Appointment

You should always trial the stroller with your child's occupational therapist or physiotherapist present – this is a great opportunity to explore whether the special purpose stroller meets your child's needs and lifestyle requirements.

Some key things to look out for and test in a trial include:

- How does the stroller fit my child currently? What is my child's current weight and what is the maximum weight capacity for the stroller?
- What parts of the special purpose stroller grow? Some strollers have in-built growth through the seat width, seat depth and backrest height. Some also have conversion kits that allow you to upgrade to the next size stroller of that product by changing a few parts, rather than ordering a whole new stroller. Growth and conversion kits can enable your child to keep using the special purpose stroller for longer.
- How is my child sitting in the stroller? Do they need additional support around their hips, trunk, head or feet to maintain a good sitting position?
- What harness options are there on the special purpose stroller? What alternative buckle styles are there on this model of stroller to help support my child with behaviours of concern when in the community?
- Is the stroller easy to transport? How easy is the stroller to push? How does the stroller fold? Am I able to lift the stroller in and out of my car? How do I remove the seat unit from the stroller base and put it back on?
- Are family or carers available to attend a trial? Where possible, having others who support the child try the stroller and share their perspectives can be helpful before deciding on its suitability. Gathering multiple viewpoints can provide the occupational therapist or physiotherapist with valuable information to aid in a funding application.



Scan the QR code to read the Special Purpose Stroller blog post, or to access our YouTube playlist.



Disclaimer: This information is provided for professional use only, and as a general resource for clinicians and suppliers. It is not intended to be used as, or as a substitute for, professional medical advice, diagnosis or treatment. Clinicians should rely on their own professional medical training when providing medical advice or treatment, and should consult a range of different information sources before making decisions about the diagnosis or treatment of any person. Your use or reliance on this information is at your own risk.









			BINGO EVO		BINGC	SPEX	
SPECIFICATIONS	BINGO MINI	Size 1	Size 2	Size 3	Size 1	Size 2	
DESCRIPTION	A smart stroller base with ultimate early-intervention seating.	system fo	ile and modula or users with e critical care ne	ither basic	A smart-looking stroller with superior postural support that enables parents to take their child outside and explore.		
APPROX AGE OF USER*	4mths-4yrs	1-5yrs	3-12yrs	8-15yrs	2-5yrs	3-7yrs	
MAX LOAD (kg)	25		50		5	0	
SEAT WIDTH (cm)	13-25	18-30	23-35	23-35	17-28	22-33	
SEAT DEPTH (cm)	12-27	16-34	22-40	30-45	18-30	23-38	
SHOULDER HEIGHT (cm)	25.5-39.5	28-46	34-55	42-63	36-44	40-48	
FOOT SUPPORT HEIGHT RANGE (cm)	16-34	19-40	19-40	19-40	25-40	25-45	
FRONT/REAR FACING	Both		Both		Both		
INDOOR FRAME OPTIONS	✓	✓		✓			
APPROX PRODUCT WEIGHT (kg)	17.5	15	16.1	18	29	30	
TILT IN SPACE	45°		45°		4:	5°	
RECLINE	80°-180° in 10° steps	90°-	160°	90°-135°	90°-	160°	
FOOT SUPPORT ELEVATION	✓		✓		·	′	
GROWTH ADJUST SEAT	✓		1		•	,	
SWIVEL FRONT WHEELS	✓		1		v	/	
ACTIVITY TRAY	✓		1		V	/	
SUN CANOPY	✓		1		·	/	
RAIN SHIELD	✓		1		v	/	
BASKET STORAGE	✓		✓		•	1	
POSTURAL SUPPORT LEVEL	Moderate/Complex	Мо	oderate/Comp	olex	Com	plex	
TYRE SOLID / PNEUMATIC	Solid		Solid		Solid		
TRANSPORT APPROVED	✓		1		•	/	

^{*} Indicator only, for accurate product selection client measurements are the best guide.





Р	IXI	DUF	RO			
Size 1	Size 2	Size 1	Size 2	KOOL STRIDE	MULTIROLLER	
	Light and nimble stroller with comfortable rigid seating.		ller for everyday a great range of oning accessories.	Go off road and beyond!	Incredibly light, incredibly tough!	
3-7yrs	6-14yrs	3-12yrs	8-15yrs	8-21yrs	8-18yrs	
35	50	75	5	70	75	
28	33	23-34	28-39	43	30-38	
25 or 30	35 or 40	26-40	31-45	30	33	
54 or 60	64 or 70	32-40	42-62	60	29, 38, 48	
13-35	13-39	20-44 20-44		45	20 - 30	
Fr	ont	Fro	nt	Front	Front	
;	×			×	×	
12.5	15	19.2	21	15	9	
;	×	Static 16°	° or 20°	×	×	
90°-	-125°	78-1	20°	×	×	
:	×	/		×	×	
5cm growth bra and bad	acket, seat depth ck height	✓		×	✓	
,	/	/		×	✓	
	/	1		×	×	
	/	✓		1	✓	
	/	✓		✓	×	
	/	/		/	×	
Mod	erate	Mode	erate	Mild	Mild	
Comb	ination	Sol	id	Pneumatic	Pneumatic	
	/	/		×	×	

Medifab is as diligent as possible in compiling this information. Medifab does not guarantee the correctness and completeness of the information provided. Equally, Medifab does not guarantee that this information is up to date. For questions concerning our products, their specifications and their utilisation please refer to the instruction manual and/or a product consultant of Medifab. Product specifications are subject to change without notice.

BINGO Evo Mini Stroller

Australia's smallest adaptive stroller with a range of accessories and options to meet the needs of different children.

Specialised Early Intervention Stroller



BINGO Evo Mini Stroller Package Includes:

- · Removable seat
- Matte black mobility base
 Hip guides
- Swivel front black mag wheels
- Solid tyres
- Tie-downs
- Basket
- Adjustable suspension
- · Receiver for foot support

Colour Options:



Turquoise Soft (-349)



Berry Soft (-347)



Black (-346)

ONE SEAT. TWO BASE OPTIONS

Indoor COBRA base option available. Height adjustable with the child seated.





SIZE UPGRADE AVAILABLE



Easily upgrade stroller frame to Size 1 BINGO Evo or BINGO Spex, increasing stroller lifespan.

TILT

The special construction of the tilt mechanism allows a 45° tilt of the seat unit without compromising the overall stability.



COMPACT FOLDED SIZE



Easier to store in a car boot! The innovative folding mechanism can be released easily on the push bar.

BACK SUPPORT RECLINE

The operating elements of the tilt and back support recline are positioned centrally and allow for easy and secure handling.



Size	Code	Seat Load Capacity	Push Handle Height	Overall Width	Seat Depth	Seat Width	Back Support Recline	Shoulder Height	Foot Support Height	Overall Weight	Indoor Base Seat Height	Indoor Base Footprint
0	2880-0008-000	25kg	75- 110cm	63cm	12-27cm	13-25cm	80-180°	25.5- 39.5cm	16-34cm	17.6kg	27-67.5*	61cm (W) x 71cm (L)

^{*} Depending on size of castors

BINGO Evo Mini Accessories

Occipital Head Support Merino/Spacer Fabric 2010-4110-099 Wipe Down 2010-4110-209



Lateral Head Support Pads **0** 2880-4470-346



Std Lateral Support Size 0 2880-3009-346 Pressure-relief upgrade 2880-3846-400



Therapy Tray
Can't be used with grab rail
1 2880-7111-000
Infill 2880-7180-000



Ankle Supports 2880-6101-000



Cobra Indoor Base 0 2880-8720-000



Std Lateral Head Support, Merino/Spacer Fabric Small 2010-4210-099 Large 2010-4211-099



Seat options: Sacral Support 2880-2510-060



Lateral Trunk Supports Narrow Straight 2880-3007-100 Broad 2880-3007-310 Teardrop 2880-3007-500



Grab Rail Can't be used with tray 2880-7250-346



IV Pole 2880-8275-000 Extra Bracket 2880-8275-050




Conversion Kit from Mini to Size 1 (Stroller and Cobra) 2880-8080-086



Standard Lateral Head Support, Wipe Down Small 2010-4210-209 Large 2010-4211-209



Seat options: Thigh Wedge 2006-0505-000



Wonderseat Centrepoint Shoulder Harness: 0 1409-5660-017



Medial Thigh Support 2880-1651-346



Oxygen Bottle Holder: 2880-8253-000




Separate Seat Unit



Ext Lateral Head Support, Merino/Spacer Fabric Small 2010-4310-099 Large 2010-4311-099



Seat options: Trochanter Wedges 2006-0660-000



Wonderseat 4-Point Hip Belt:





Foot Support Spacer 2880-5321-000 Neoprene Cover 2880-5305-000



Hand Strap



Twin Bingo Stroller Connection Mount 2880-8630-000 Attendant Brake 2880-8452-000



Extended Lateral Head Support, Wipe Down Small 2010-4310-209 Large 2010-4311-209



Upholstery pressure-relief foam upgrades Seat 2880-0391-000

Seat 2880-0391-000 Back 2880-2392-000



Spex 5-Point Anterior Chest Support 2006-6551-000



Chassis Mount Tray 2880-8058-000



Swivel Lock: 2880-8440-000



Sun Canopy & Rain Shield: With mounts & rain shield 2880-7501-346



BINGO Evo Stroller

Larger supportive seating system with many features, including a wide range of accessories and options to meet the needs of different children.

Modular seating & positioning stroller



BINGO Switch:

At the heart of this innovative new design lies an interchangeable front end, a unique feature which eliminates the need to purchase multiple bases. Use the standard wheels for everyday journeys or quickly switch in the third wheel for off-road expeditions, delivering a safe, secure experience across all terrain.

Size 1: 2884-0001-500 **Size 2:** 2884-0002-500

Swivelling Front Wheel Attachment:

Size 1: 2884-9571-000 **Size 2**: 2884-9572-000

BINGO Evo Stroller Package Includes:

- Removable seat
- Matte black mobility base
- Swivel front black mag wheels and solid tyres
- Tie-downs
- Hip guides
- Basket
- Adjustable suspension
- 3 sided foot support



TUBIE FUN COVERS

Personalise and protect your stroller with waterproof and washable covers from Tubie Fun!



ONE SEAT. TWO BASE OPTIONS

Indoor Cobra base option available. Height adjustable while the child is seated.





TILT

The special construction of the tilt mechanism allows a 45° tilt of the seat unit without compromising the overall stability.



COMPACT FOLDED SIZE



Easier to store in a car boot! The innovative folding mechanism can be released easily on the push bar.

BACK SUPPORT RECLINE

The operating elements of the tilt and back support recline are positioned centrally and allow for easy and secure handling.



Colour Options:







Turquoise Soft (-349) Berry Soft (-347)

Black (-346)

Size	Code	Seat Load Capacity	Overall Length	Overall Width	Seat Depth	Seat Width	Back Support Recline	Shoulder Height	Foot Support Height	Overall Weight	Indoor Base Seat Height	Indoor Base Footprint
1	2881-0008-000			63cm	16-34cm	18-30cm	90-160°	28-46cm	16-37cm	15kg		61cm (W)
2	2882-0008-000	50kg	okg 92cm	68cm	22-40cm	23-35cm	90-160°	34-55cm	16-40cm	16.1kg	27-67.5*	x
3	2883-0008-000			68cm	27-45cm	23-35cm	90-135°	42-63cm	16-40cm	18kg		71cm (L)

^{*} Depending on size of castors

BINGO Evo Accessories

Occipital Head Support Merino/Spacer Fabric 2010-4110-099 Wipe Down 2010-4110-209



Head Support Pads 1 2880-4471-346 **2** 2880-4472-346



Wonderseat Padded Centrepoint Harness Size 0 1409-5660-017 Size 1 1409-6661-017



Ankle Foot Fasts 1 2880-6101-000 **2** 2880-6102-000



Chassis Mount Tray 1 2880-8058-000 **2** 2880-8059-000



Cover Set - Llamas Size 1 2880-9561-121 Size 2 2880-9562-121 5 Point Harness Cover 2880-6511-121



Std Lateral Head Support, Merino/Spacer Fabric Small 2010-4210-099 Large 2010-4211-099



Head Support Speakers 2880-8330-000 (Head support pads required)



5-Point Anterior Chest Support Bingo: 2880-6511-346 Spex: 2006-6551-000



Therapy Tray 1 2880-7111-000 **2-3** 2880-7112-000 Infill 2880-7180-000



Sacral Support 2880-2510-060 Thigh Wedge 2006-0505-000 **Trochanter Wedges** 2006-0660-000



Cover Set - Planets Size 1 2880-9561-036 Size 2 2880-9562-036 5 Point Harness Cover 2880-6511-036



Standard Lateral Head Support, Wipe Down Small 2010-4210-209 Large 2010-4211-209



Std Lateral Trunk Support **1** 2880-3010-346 **2** 2880-3020-346 **3** 2880-3030-346



Hip Belt Spex 2-Point 1405-6220-027 Wonderseat 4-Point 1406-5420-027



Grab Rail 1 2880-7251-346 **2-3** 2880-7252-346



Cobra Indoor Base 1 2880-8711-000 **2&3** 2880-8721-000



Foot Support Spacer 4cm thick **1** 2880-5321-000 **2** 2880-5322-000



Ext Lateral Head Support, Merino/Spacer Fabric Small 2010-4310-099 Large 2010-4311-099



Spex Lateral Trunk Supports Narrow Straight 2880-3008-100 Broad 2880-3008-310 Teardrop 2880-3008-500



Groin Strap 1 2880-6361-346 **2-3** 2880-6362-346



IV Pole 2880-8275-000 Extra Bracket 2880-8275-050



Separate Seat Unit **1** 2881-0011-000 **2** 2882-0012-000 **3** 2883-0013-000



Sun Canopy & Rain Shield: 2880-7500-346



Extended Lateral Head Support, Wipe Down Small 2010-4310-209 Large 2010-4311-209



Medial Thigh Support **1** 2880-1651-346 **2** 2880-1652-346 **3** 2880-1653-346



Anterior Chest Support 1 2880-6751-346 **2** 2880-6752-346 **3** 2880-6753-346



Oxygen Bottle Holder 2880-8253-000



Twin Bingo Stroller Connection Mount 2880-8630-000 Attendant Brake 2880-8452-000



Hand Strap 2005-6930-000



2880-8440-000



BINGO Spex Stroller

A breakthrough in rehabilitative stroller seating.

The BINGO Spex provides a solution for paediatrics that has never been seen before. For children with positioning needs where a stroller is the preferred option for the family, the BINGO Spex provides optimum seating support designed to accommodate even the most challenging postures.



Create clinical solutions with a Spex cushion and back support system.



ALLOWANCE FOR HIP/THIGH FLEXION AND PRE-ISCHIAL SUPPORT

A good pelvic foundation is paramount to assist in slowing, or even preventing pelvic and spinal asymmetries. Therefore, the cushion adjusts to correct or accommodate the child's pelvic and thigh needs.



CREATE INSTANT SHAPE

Back support shaping allows for accommodation or correction of spinal asymmetries, in addition to multiadjustable lateral trunk supports and anterior chest supports.



SPEX POSITIONING CUSHION BASE

Strategic positioning pads can be added or removed from underneath the cushion to allow for different contours and shapes. This way we can meet the client's posture requirements present today and readjust them in the future.



SPEX CONTOURING SYSTEM

A modular and adjustable solution which can be tailored to meet the individual support needs of each child.



PELVIC OBLIQUITY BUILD-UP

Pelvic obliquity build-up can be achieved and easily adjusted under the cushion ischial well. Its adjustable pre-ischial area can be adjusted on the spot for greater or lesser anti-thrust needs.



SUPPORT WHERE IT'S NEEDED

Axial lateral support technology offers unparalleled adjustment to provide trunk support exactly where it's needed, promoting comfort and function.

A smart-looking stroller that enables parents to take their child outside and explore!





Forward to rear-facing seat configuration in 30 seconds!



Adjustable recline, seat tilt and elevating foot support.







LATERAL HEAD SUPPORT
Ultimate comfort and positioning for the head with inbuilt lateral and occipital support. Two styles available: Standard Lateral and Extended Lateral (shown).
Standard 2885-4241-XXX
Extended 2885-4341-XXX

Superior comfort and style

With a wide range of coloured seating options to choose from, the BINGO Spex offers a colour to suit any style. Stand out from the crowd with Chilli Red, look pretty in pink with Calypso Pink, or pick another colour from the rainbow. (Express delivery on colours stocked in our Devonport Warehouse).

Express Delivery

WIPE-DOWN **BLACK BUMBLEBEE CALYPSO** CHILLI **GRANITE LEAF MANGO OCEAN ROYAL** -022 -209 -099 -044 -028 -090 -054 -030 -060 -077

OPTIONAL ACCESSORIES:

- Hip belt positioning
- Anterior chest supports
- Lateral Head Support
- Oxygen bottle holder
- IV pole
- Axial Pelvic Supports
- Ventilator tray for respiratory equipment
- Feet sandals
- Height-adjustable indoor base

BINGO SWITCH:

At the heart of this innovative new design lies an interchangeable front end, a unique feature which eliminates the need to purchase multiple bases. Use the standard wheels for everyday journeys or quickly switch in the third wheel for off-road expeditions, delivering a safe, secure experience across all terrain.

Size 1 2884-1001-500 **Size 2** 2884-1002-500

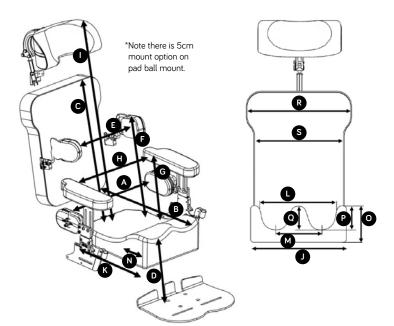
Swivelling Front Wheel Attachment:

Size 1 2884-9571-000 **Size 2** 2884-9572-000



BINGO Spex Stroller: User Measurements

BINGO	Stroller Size	Size	e 1	Size 2			
Order Cod	de	2885-00	031-032	2885-00	32-032		
	A Hip width	17-28cm	(6.5-11")	22-33cm (8.5-13")			
	B Seat depth	18-30cm	n (7-12")	23-38cm (9-15")			
	C Back height	36-44cm	(14-17")	40-48cm (16-19")			
	D Lower leg length	25-40cm	(10-16")	25-45cm (10-18")			
	E Trunk lateral width	12-28cm	n (5-11")	15-30cm	n (6-12")		
	F Trunk lateral height	15-34cm	(6-13.5")	17-40cm	(6.5-16")		
	G Arm support height	15-22cm	(6-8.5")	15-22cm	(6-8.5")		
	H Internal arm support width	20-32cm	n (8-13")	28-38cm	(11-15")		
	I Head support height*	45-65cm ((18-25.5")	50-70cm (20-28")			
Seating specs	J Cushion total width	33cm (13") Size 1.1	33cm (13") Size 1.2	38cm (15") Size 2.1	38cm (15") Size 2.2		
	K Cushion total depth	330	cm	380	cm		
	L Internal cushion width	23cm (9") Size 1.1	28cm (11") Size 1.2	28cm (11") Size 2.1	33cm (13") Size 2.2		
	M Centre of thigh contours	15cm (6") Size 1.1	17cm (6.5") Size 1.2	18cm (7") Size 2.1	20cm (8") Size 2.2		
	N Thigh contour depth	10cm (4") Size 1.1	12cm (5") Size 1.2	12cm (5") Size 2.1	15cm (6") Size 2.2		
	O Cushion side height	14cm	(5.5")	14cm (5.5")			
	P Thigh contour height	9cm ((3.5")	9cm (3.5")			
	Q Abductor contour height	5cm	(2")	5cm (2")			
	R Back cushion width	33cm	(13")	38cm	(15")		
	S Trunk cushion width	26cm	(10")	30cm	(12")		
	Frame seat depth capacity	18-30cr	m (7-12")	20-38cr	m (8-15")		
	Frame back height capacity	36-46cm	n (14-18")	41-55cm	n (16-22")		
	Backrest recline angle		90-	160°			
Stroller specs	Height of push bar		75-110cm	n (29.5-43")			
specs	Overall frame width	63cm	n (25")	68cm (27")			
	Max load of seat unit		50kg (110lb) (body wei	ght including other load)			
	Base frame capacity		60kg	(132lb)			



Stroller Packages Include: Matte black frame, tie downs, 3kg fabric basket, tray table, and sun canopy.



Adjustable Seating and Stroller



COBRA height-adjustable indoor base. The seat easily transfers into the COBRA for feeding and other activities. Tilt setting can still be adjusted.

Size 1: 2880-8711-000 Size 2: 2880-8721-000



Seat in forward-facing direction.



Seat in rear-facing direction.

Unparalleled postural support with innovative Spex seating



AXIAL PELVIC SUPPORTS

Multi-adjustable pelvic supports can be adjusted in width, angle and depth for optimum pelvic control. These pads are mounted to the quick-release hardware meaning transfers are easy.

Size 1 2885-1111-000 Size 2 2885-1112-000



SPEX BACK SUPPORT

Comfortable pressure-reducing back support with contouring cell system to permit a personal contour for bony prominences, scoliosis and other asymmetrical trunk postures.

Size 1 2885-2012-0XX Size 2 2885-2014-0XX



SPEX SUPERHIGH CUSHION

Specially designed for a young child who has moderate to high positioning requirements. Spex SuperHigh offers optimal medial and lateral thigh contours to effectively position the pelvis and legs. Spex positioning technology allows further adjustment for pelvic obliquity, hip flexion and other clinical requirements.

1.1 2885-0610-0XX **1.2** 2885-0611-0XX **2.1** 2885-0612-0XX **2.2** 2885-0613-0XX



AXIAL LATERAL TRUNK SUPPORTS

Comfortable lateral trunk supports that are width, depth and multiple angle adjustable. Patented mechanically rotational system allows the lateral pad to rotate to correctly align to the user's trunk. Swing-away hardware makes it easy for carers to transfer the child in and out.

Narrow 2885-3410-291 Broad 2885-3431-291



FOREARM SUPPORTS

Comfortable, padded forearm supports on quick-release hardware make transfers easy for carers.

Size 1 2885-5621-291 Size 2 2885-5622-291



FEET POSITIONING SANDALS

Foot supports provide additional stability for lower limbs and feet, adjustable independently to achieve the optimum foot position.

Sandals 2885-6081-000 Sandal Raising Blocks 2885-6091-000

Pixi Stroller

An attractive, lightweight stroller with rigid seating shell construction.

Outstanding stability & quick, easy folding



Pixi Stroller Package Includes:

- Foldable Frame
- Grey Upholstery (wipe-clean seat surfaces)
- Flip-up Foot Plate
- 5 Point Harness

Configure for behaviours of concern

- Anti-escape hip belt 1405-6211-026
- Pen-release hip belt 1405-6211-025
- · Anti-escape tee-pad anterior chest support configuration 2560-6556-026



Parents feel great with this smart design.



Quickly folds down to a compact size to place in a vehicle boot. Easy 'lift-to-fold' catches.

ACCESSORIES

Basket 1 2560-8011-017 **2** 2560-8012-017



Standard Lateral Head Support Sml 2010-4210-XXX Lrg 2010-4211-XXX



Occipital Head Support 2010-4110-XXX



Tray Table **1** 2560-7120-013 **2** 2560-7130-013



Rain Shield Cover 2560-7601-010



Sun Canopy 1 2560-7543-090 **2** 2560-7544-090



Tie-Downs 2560-8501-021



Chest Strap complete with lateral pads 1 2560-6801-090 2 2560-6802-090



Extended Lateral Head Support Sml 2010-4310-XXX Lrg 2010-4311-XXX



Head Support Fabric Options:



Merino/Spacer -099



Medial Thigh Support



UV Shade Cover 2560-7701-010



Grab Rail **1** 2560-7253-299 **2** 2560-7254-299



Size	Code	Approx Age Of Child	Approx Weight Of Child	Seat Depth	Seat Width	Shoulder Height	Foot Support Height	Approx Stroller Weight
1	2563-0006-191	3-7yrs	35kg	25 or 30cm	28cm	36-45cm	18-30cm	12.5kg
2	2566-0006-191	6-14yrs	50kg	35 or 40cm	32cm	45-55cm	18-35cm	15kg

Duro Stroller

Whether navigating city footpaths or the outdoors terrain, Duro is a stable stroller solution with a great range of support and positioning accessories that will enable you to embrace the outdoors.

Adjustable and durable stroller for everyday adventures





Super compact folding makes the Duro easy to transport and stow in the boot of your car!



Reclining back support means you can relax back in the Duro when being out and about gets tiring!

Duro Stroller Package Includes:

- Swivelling Front Wheels
- Foot Support Bracket, Angle Adjustable, Flip Up
- Foot Support With Heel Stop
- Accessories Bag (Max Weight: 3kg)
- Tie Down Kit
- Retainer for Accessories
- Hip Guides (Low Version)

Note: upholstery not included in package



ACCESSORIES

Head Support Pads 1 2880-4471-346 2 2880-4472-346



Standard Lateral Head Support Sml 2010-4210-XXX Lrg 2010-4211-XXX



Occipital Head Support 2010-4110-XXX









Grab Rail 1 2880-7251-346 **2** 2880-7252-346

Extended Lateral

Head Support Sml 2010-4310-XXX

Lrg 2010-4311-XXX



Wipe Down -209

Std Lateral Trunk Support **1** 2880-3010-346 **2** 2880-3020-346

3 2880-3030-346 Contoured Lateral



Trunk Support 2006-3030-099 Teardrop Lateral Trunk Support 1 2006-3110-099 **2** 2006-3120-099

Spex Padded Centrepoint Harness X-Sml 2006-6660-017 Sml 1409-6661-017 Med 1409-6662-017



Swivel Lock 2880-8440-000



5-Point Anterior Chest Support 2880-6511-000



Therapy Tray 1 2880-7111-000 2 2880-7112-000 Infill 2880-7180-000



Full range of accessories available in the Duro Stroller Scripting and Ordering Guide.

Size	Code	Weight Limit	Seat Width	Seat Depth	Seat Angle	Back Support Height	Back Support Angle	Lower Leg Length	Wheel Diameter	Folded Size (L x W x H)
4	Turquoise: 2780-8801-349	751	23cm	26cm	160 200	45cm	78	20cm	20cm front,	84x63
'	1 Black: 2780-8801-346	75kg	34cm	40cm	16° or 20°	63cm	120°	44cm	30cm rear	x32cm
2	Turquoise: 2780-8802-349	751	28cm	31cm	100 200	61cm	78	20cm	20cm front,	84x68
2	Black: 2780-8802-346	75kg	- 39cm	45cm	16° or 20°	83cm	120°	44cm	30cm rear	x38cm

Kool Stride Running Stroller

This popular stroller for larger children with disabilities now has a unique advanced feature: an extendable rear wheel system. As the user grows, the rear wheels can extend backwards to maintain stability and control.

Lightweight all-terrain buggy for 10 year olds to young adults





Travelling made easy

Quick release wheels for easy folding down, simple storage and transport.



Roll the sunhood side flaps up to let the cool air in



Stow the sunhood back



Folds flat and compact for transportation

EXPLORE ...

Serious sports buggy for cruising outdoors!

- Jogging
- Bushwalks
- Beaches
- Farms

and much more...





ACCESSORIES

Rain Cover 2650-7600-010 **UV Cover** 2650-7700-260



Code	Seat	Seat	Shoulder	Seat Back	Foot Support	Overall	Max	Rear Wheel	Approx Stroller
	Depth	Width	Height	Height	Height	Width	Load	Diameter	Weight
2650-0001-000	30cm	43cm	50cm	60cm	45cm	68cm	60kg	50cm	15kg

Multiroller Stroller

Made from quality German-manufactured parts, the Multiroller is a lightweight, high-work-capacity stroller ideal for users with low-level postural support needs who require mobilisation assistance over long distances.

Incredibly light, incredibly tough!





Interchangeable Front End

Stylish, stable and easy to maneuver, the Multiroller includes an innovative feature which allows the front-end to be changed out for an alternative wheel set – simply swap in the optional jogger wheel set and you've instantly got an off-road solution ready for any terrain!





The high seat-to-floor ratio makes transfers much easier than conventional recreational strollers, while the sling upholstery is both breathable and comfortable.

A canopy and drum brakes come as standard.

ACCESSORIES

Running Wheel Add On 2610-8416-000







Seat Depth Extension (Increases seat depth to 38cm) 2610-0281-000





Infill for Smaller Users

2 Point Hip Belt – Centre Release – Small 1405-6211-028

2 Point Hip Belt - Pen Key Release - Small 1405-6211-025





Anti-Tip 2610-8420-000



Standard Package

- Stroller frame with easy to fold function
- Upholstered seat
- · Height adjustable flip up footplate
- Interchangeable front end stroller frame wheelset
- Canopy
- Drum Brakes



It's Got the Look!

Everything from the sleek black frame to the stylish sling upholstery has been designed to ensure the Multiroller looks as good as it performs.

Code	Overall Width	Seat Depth	Seat Width	Folded size*	Push Handle Height	Shoulder Strap Height	Lower Leg Length	Weight Limit	Approx Stroller Weight
2610-1000-000	68cm	33cm	30 - 38cm	34cm (H) x 56cm (W) x 84cm (L)	86 - 120cm	29cm, 38cm, 48cm	20 - 30cm	75kg	9kg

