Jenx Standz



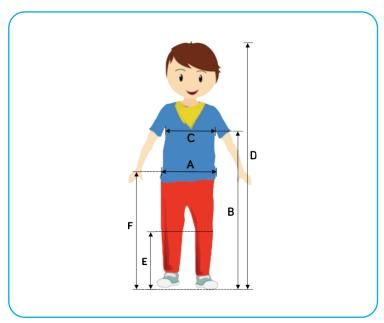
ABDUCTION STANDER



NEW ZEALAND SCRIPTING AND ORDERING GUIDE

Client Details

Client/User Name:	
Date:	
NDIS/Funding:	
User Measurements	
A Hip width	
B Axilla height	
C Chest width	
D Overall user height	
E Heel to knee	
F Hip height	
User weight	



Basic Packages

Standz Size 1, Yellow (Prone)	Standz Size 1, Yellow (Supine)
5240-0011-044	5240-0020-044
Includes: • Gas Tilt, • Angle Adjustable Footplates • Size 2 Sandals • Standard Knee Supports • Pelvic Support Pads • Trunk Support Pads • Wipe-clean Yellow vinyl covers • Tray and Tray extension wings	Includes: Gas Tilt Angle Adjustable Footplates Size 1 Sandals Knee Supports with Multi-axis technology and incorporated flexed knee pads Pelvic Support Pads Trunk Support Pads Tunk Multigrip Head Support Wipe-clean Yellow vinyl covers Tray with extension wings and a tray holder

Standz Size 1, Yellow (Opt 2, Supine)

5240-0021-044

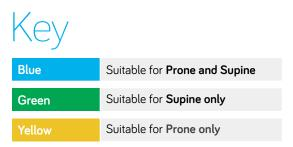
Includes:

- Gas Tilt
- Angle Adjustable Footplates
- Size 2 Sandals
- Knee Supports with Multi-axis technology and incorporated flexed knee pads
- Pelvic Support Pads
- Trunk Support Pads
- Flat shoulder support
- 2 Link Multigrip Head Support
- Wipe-clean Yellow vinyl covers
- Tray with extension wings and a tray holder

JENX STANDZ ORDER FORM NZ | PAGE 2

Product Details

Size 1 - Manual Tilt	
Average Age	1 - 9 Years
Weight Capacity	45 kg
Hip Width	17.5cm - 30.5cm
Hip Height	45cm - 70cm
Chest Width	17.5cm - 30.5cm
Chest Height	58cm - 100cm
Max Height	138cm
Tilt Range (90° = Upright)	5° to 90°
Frame Width	64.5cm
Frame Length	89cm
Height of surface when horizontal	81cm
Abduction Range	30° Either Leg



Items outlined in blue are required and an option must be selected

Base unit

Tool free adjustment standing frame includes base with castors, hydraulic assisted tilt, pelvic and trunk support pads with strap, abducting legs, foot positioning plates, tray mount. 5240-0005-044

JENX STANDZ ORDER FORM NZ | PAGE 3 October 2023

Knee support options

Standard Knee Support

Dual wall knee supports with accessories available for extra function (see below).

5240-1750-044

5356-1752-011

A: 11.5cm, B: 12.5cm, C: 9.5cm & Min: 6.5cm

Width, height, depth

Width, height, depth and angle adjustable, with soft arched foam pads behind the knee and support straps to enable knee flexion.

5240-1770-044

A: 13.5cm & B: 11.5cm

Multi-Axis Knee Support



Knee Blocks Flexible PU knee cups, complete with padded knee straps. Adjustable for height, width, angle and depth. Knee Blocks Size 1 Internal Support Size: 7.5cm W x 10cm H S356-1751-011 Knee Blocks Size 2 Internal Support Size: 9.5cm W x 12cm H Knee Blocks Size 2 Internal Support Size: 9.5cm W x 12cm H

Accessories for Standard Knee Support

Standard Strap (Required for Supine use)	De-rotational Strap	Arched Foam Pads (Recommended for Supine use)	Qty
Holds knee in position I and prevents knee flexion. Can also be used in Prone.	Adjustable strap for reducing internal or external rotation.	Ensures a comfortable standing position when accommodating knee flexion. Supplied individually. 13.5cm W x 13.5 cm H x 5.5cm D	4
5240-1766-044	5240-1786-044	5353-1775-000	

Foot support options

Size 1 sandals	Size 2 sandals
Ensure solid foot placement	Ensure solid foot placement
5356-6081-000	5356-6082-000
8cm x 17cm long	9.5cm x 22cm long

Key Blue Prone and Supine Green Supine Only Yellow Prone Only

JENX STANDZ ORDER FORM NZ | PAGE 4

Head support option

Flat Pad

For children with reasonable head control. Can also be used as chest pad in prone. 5240-4110-044

19cm W x 10cm H



Multigrip - 1 Link	Multigrip - 2 Link	Multigrip - 3 Link
Single link wings for some degree of lateral support. 33cm W x 5cm D x 7.5cm H 5356-4601-000	2 Links in each wing for extra support and positioning. 47.5cm W x 5cm D x 12cm H 5356-4602-000	3 adjustable links in each wing for ultimate lateral headrest control and comfort. 62cm W x 5cm D x 12cm H 5356-4603-000
Wipeable Cover (Optional) 5356-4671-000	Wipeable Cover (Optional) 5356-4672-000	Wipeable Cover (Optional) 5356-4673-000

Shoulder support option

Flat Shoulder Support	Multigrip body support (for prone and supine)	
Shoulder support for supine use only (too wide for prone)	Adjustable contour shoulder support	
5240-2750-044	5240-2721-044	
31.5cm W x 9.5cm H	41cm max width	

Pelvic support options

Pelvic Support Board		Back Pad (Requires Pelvic support boo	ard)
Lower back support		Central back support	
5240-1901-044		5240-2402-044	
19.5cm W x 15cm H	A STATE OF THE PARTY OF THE PAR	19.5cm W x 15cm H	

Key Blue Prone and Supine Green Supine Only Yellow Prone Only

ccessories

Anti Tamper Conversion Kit

Allows for all wing knob adjustments to be converted to a tool fixing – ideal for environments where easy adjustment can be problematic.

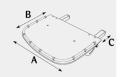
5240-0170-000

Multi-position tray (mounts to bracket in base package)

Includes extension wings with slot.

5240-7112-044

A: 58.5cm & **B:** 39.5cm C: (Prone - 25cm, Supine - 45cm)



Tray holder (useful for Supine)

When in Supine, the tray needs to be removed to remove the child. Place the tray on the convenient tray



holder to avoid tripping.

5240-7365-000

Tray Elbow Blocks

Aids in supporting the arms and promoting a functional arm and hand position. Only usable in conjunction with Tray Extension Wings.

5356-7351-000

10cm W x 14cm H



Medifab Notes

medifab

Distributed by Medifab Ltd

22 Detroit Drive Rolleston 7675 New Zealand

0800 543 343

solutions@medifab.com

medifab.com

