



Head Support Overview



Circle Pad

Unique minimal head support providing direct posterior support for users with good head control.




Comfort Pad

General use head support pad suited for transit and travel.



Contour Pad

Contoured shaped pad for superior occipital and suboccipital support.



Standard Lateral Pad

One-piece lateral head support solution for moderate head positioning needs.



Extended Lateral Pad

One-piece lateral head support solution for complex head positioning needs.



Adjustable Lateral Pad

A superior adjustable lateral head control system with individualised 'tuning'.



Stylo Mechanism

Head Support hardware with extensive adjustability.



The Spex Head Pad Advantage

Spex Head Support pads are constructed from an internal aluminium shell covered by an injection moulded polyurethane foam to ensure smooth and comfortable support surface. The family of head support shapes have been geometrically and biomechanically designed to give greater support and stability for head positioning for wheelchair users. Along with the versatile Spex Stylo hardware, it's possible to accommodate an extensive range of head positioning requirements.

Aluminium plates with multiple positioning holes allow for wide range of adjustment of the pad in relation to the mechanism.



Circle Pad

Unique minimal head support providing direct posterior support for users with good head control.

The Spex Circle Head Support features a minimal and discreet shape ideal for users with good head control. Its shape promotes a high degree of comfort through superior occipital shaping while putting focus on user not the chair.

Available in two sizes: Circle 150 and Circle 250.






Benefits of the Circle Head Pad











In-Built Occipital Shaping

Occipital shaping of the foam ensures posterior pad control, keeping the users head is in a supported position. Following the natural contours of the users' head for enhanced comfort.

Minimal and Discreet Pad Style

The sleek style of the Circle Head Support Pad ensures that you are the star of the show, and not your seating. It's minimal shape and size provides subtle support and optimal head position without the bulk of a standard head pad.

Adaptive to Changing Needs

As the user's needs change the head support has mounting slots to ensure installation of lateral head support wings. See the Adjustable Lateral Head Support option for more details.

Elastic Tensioned Cover Design

The Circle Head Support cover designs feature a zipper-less design that is tensioned with elastic for a snug fit around the pad and effortless removal for washing. Dual-layer shear reduction fabric surface is gentle on hair.

Slight Lateral Control for Unimpaired Vision

Unimpaired vision enhances perception of surroundings ideal for active wheelchair users. Slight cupping shape of the support surface encourages a neutral alignment of the head.

Comfort Pad

General use head support pad suited for transit and travel.

The Comfort Head Support provides a comfortable contoured posterior support for the head. This is an ideal solution for clients with fair head movement but require shallow contouring for extra stability and function.

Available in two sizes: Comfort 250 and Comfort 350






Benefits of the Comfort Head Pad











In-Built Occipital Shaping to Promote Head Realignment

Occipital shaping of the foam ensures posterior pad control, keeping the users head is in a supported position. Following the natural contours of the users' head for enhanced comfort.

Minimal to Protracted Support

The Comfort 250 provides maximum support through a minimal support surface while the 350 has extended surface for extra head stability and safety. The shallow contouring featured in both sizes provides comfort around the user's ears.

Flared Ends for Comfortable Fit

The Comfort Head Support features flared ends which helps to realign the head within the pad and ensures an optimal midline position, whilst not obstructing the user's vision. This design feature protects users with extensive head and body movement.

Shear Reduction Cover Design

The Comfort Head Support pad has a clever dual-layer fabric surface to aid in shear reduction decreasing friction in addition to being gentle on the hair. The cover is removable for washing and hygiene purposes.

General Use Head Support Pad

The shallow contouring coupled with flared ends makes this an ideal solution for situations where the chair is in a tilted or reclined position. This is a safe and compliant choice for transit and travel requirements where a head support is needed.

Contour Pad

Contoured shaped pad for superior occipital and suboccipital support.

The Contour Head Support provides superior comfort and lateral protection. Anatomical surface shaping follows the natural contours of the head and neck with enhanced occipital and suboccipital support.

Available in two sizes: Contour 250 and Contour 350





Benefits of the Contour Head Pad











Enhanced Occipital Shaping to Promote Head Alignment

Occipital shaping of the foam ensures posterior pad control, keeping the users head is in a supported position. Anatomical surface shaping follows the natural contours of the head and neck with enhanced occipital and suboccipital support. Featuring a V-shaped cut out provides relief directly behind the neck to remove pressure from the neck muscles and tendons.

Minimal to Protracted Support

The Contour 250 provides maximum support through a minimal support surface while the 350 has extended surface for extra head stability and safety. The deep contouring featured in both sizes provides superior comfort, lateral protection and maintains alignment whilst still facilitating active head rotation.

Optimal Lateral Position for Unimpaired Vision

The Contour Head Support features a lower lateral support position allowing for unobstructed user vision. Cradle design with a natural anatomic support surface helps to realign the head within the pad and ensures an optimal midline position.

Shear Reduction Cover Design

The Contour Head Support pad has a clever dual-layer fabric surface to aid in shear reduction decreasing friction in addition to being gentle on the hair. The cover is removable for washing and hygiene purposes.

Lateral Position Adjustment

Minor adjustments of the lateral positions can be achieved by applying force to mould the shape of the pad. The sides can be squeezed tighter to wrap closer around the head or stretched open wider if required.

Standard Lateral Pad

One-piece lateral head support solution for moderate head positioning needs.

The Standard Lateral Head Support, has been designed to meet moderate head positioning needs. It comprises a posterior head pad with extended support along the suboccipital area to promote head positioning while the head rotates. A clever ear cut-out detail stays comfortable when resting at different positions on the pad. A soft memory foam overlay allows for pressure reduction even for clients with high tone patterns.

Available in two sizes: Paediatric and Adult





Benefits of the Standard Lateral Head Pad













In-Built Occipital Shaping to Promote Head Realignment

Occipital shaping of the foam ensures posterior pad control, keeping the users head in a supported position. Following the natural contours of the users' head for enhanced comfort.

Superior Lateral Support

A moderate support along the suboccipital area cradles the head and promotes a midline position. This maintains head positioning as the user rotates their head and makes it comfortable to rest at different positions around the support pad, great for users with low tone. Onepiece posterior head pad keeps the head contained and supported when moving during visual attention shifts, whilst not obstructing the user's vision.

Ear Cut-outs for a Comfortable Fit

Accommodating ear cut-out detail allows for greater levels of comfort on the ears, even for users who rotate their head along the pad.

Shear Reduction Cover Design

The Standard Lateral Head Support pad has a clever dual-layer fabric surface to aid in shear reduction decreasing friction in addition to being gentle on the hair. The cover is removable for washing and hygiene purposes.

Soft Memory Foam Overlay

The soft memory foam overlay, together with a clever 'ear cut-out' detail, allow for pressure reduction even for clients with high tone patterns.

Paediatric Size Tailored for Children

The paediatric pad shape is specifically designed and sculpted to provide the optimal support for infants in their early years to build and strengthen a postural foundation for them to grow on as they get older. The unique lateral shaping accommodates and fosters head control development.

Extended Lateral Pad

One-piece lateral head support solution for complex head positioning needs.

Designed to meet complex head positioning needs specifically for those with limited head control. It comprises a posterior head pad with extended support along the suboccipital area to promote head positioning while the head rotates. The lateral section extends forwards to support clients with low tone and keep the head contained within the head support. A clever ear cut-out detail stays comfortable when resting at different positions on the pad. A soft memory foam overlay allows for pressure reduction even for clients with high tone patterns.

Available in two sizes: Paediatric and Adult





Benefits of the Extended Lateral Head Pad













In-Built Occipital Shaping to Promote Head Realignment

Occipital shaping of the foam ensures posterior pad control, keeping the users head is in a supported position. Following the natural contours of the users' head for enhanced comfort.

Superior Lateral Support

An elongated support along the suboccipital area cradles the head and promotes a midline position. One-piece posterior head pad keeps the head contained and supported when moving during visual attention shifts, whilst not obstructing the user's vision. With longer lateral extensions this is a perfect solution for users with limited head control.

Ear Cut-outs for a Comfortable Fit

Accommodating ear cut-out detail allows for greater levels of comfort on the ears, even for users who rotate their head along the pad.

Shear Reduction Cover Design

The Extended Lateral Head Support pad has a clever dual-layer fabric surface to aid in shear reduction decreasing friction in addition to being gentle on the hair. The cover is removable for washing and hygiene purposes.

Soft Memory Foam Overlay

The soft memory foam overlay, together with a clever 'ear cut-out' detail, allow for pressure reduction even for clients with high tone patterns.

Paediatric Size Tailored for Children

The paediatric pad shape is specifically designed and sculpted to provide the optimal support for infants in their early years to build and strengthen a postural foundation for them to grow on as they get older. The unique lateral shaping accommodates and fosters head control development.

Adjustable Lateral Pad

A superior adjustable lateral head control system with individualised 'tuning'.


The Adjustable Lateral Head Support offers flexibility to adjust external lateral supports, enabling these to be placed in the optimal position for users with impaired control and tone. An upgrade to swing-away laterals is available to enable easier transfers if necessary. For even more support, you can install our Spex thoracic lateral pads onto the head pad to create an enhanced level of support required. (*Tip: the Spex curved pads work really well*).

Available in two sizes: Adjustable Lateral 150 and Adjustable Lateral 250





Benefits of the Adjustable Lateral Head Pad











Enhanced Lateral Support

A superior adjustable lateral system with individualised 'tuning', controls posterior head and neck movement. Simultaneously this highly adjustable system offers enhanced lateral temporal head support and stability accommodating users with impaired head control, increased tone and/or hypersensitivity.

Step-less Adjustment for Precise Positioning

Adjustment in width, depth, vertical up/down and horizontal. The adjustable lateral pads, sliding on a vertical slot, allows for infinite height adjustment of the laterals within the head support pad depending on the support that is required. Once set in position the lateral supports can be firmly tightened to lock.

In-Built Occipital Shaping

Occipital shaping of the foam ensures posterior pad control, keeping the users head is in a supported position. Following the natural contours of the users' head for enhanced comfort.

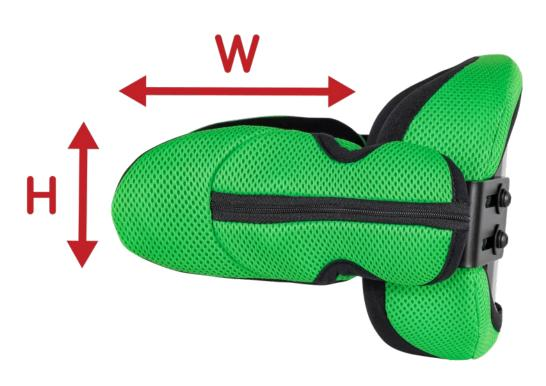
Elastic Tensioned Cover Design

The main support pad features a zipper-less design that is tensioned with elastic for a snug fit around the pad and effortless removal for washing. Dual-layer shear reduction fabric surface is gentle on the user's hair. The covers of the adjustable lateral support wings conceal the hardware mechanism ensuring that no hard surfaces are exposed.

Versatile Mounting Slots

Rear lateral mounting track provides flexibility to adjust external lateral supports in the optimal position for the head, either one side or both. This is also very effective when installing head switching buttons and other head controls into the lateral pads.

Adjustable Lateral Pad Customisations





Custom Wing Headrest Pads

The lateral wing pads can be customised in size to suit specific requirements.

Code: 1270-4149-300

Customisations











1/2 Soft Pressure-Relieving Foam Overlay

Extra pressure relief and comfort for situations such as when tilt is used, head support is under constant pressure, or if pressure issues exist on the head.

Code: 1271-0019-000

SpexTex Wipe-Down Waterproof Finish Cover

Moisture-resistant, smooth finish cover for easy maintenance and cleaning to wipe down saliva, secretions and spills. Hygienic for multiple user situations.

Code: 1271-0039-209

SpexTex Knitted Side Fabric Finish Cover

Moisture-resistant cover which has a soft fabric feel and finish.

Code: 1271-0039-219

Neoprene Cover

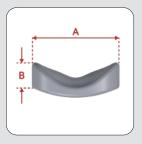
Moisture-resistant and durable fabric choice with added spongy comfort. Suitable for high wear situations with added thickness.

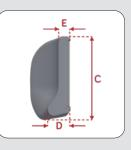
Code: 1271-0039-291

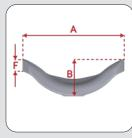
Coloured Covers

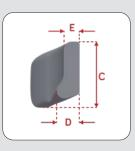
Stand out from the crowd by adding a pop of colour to your head support. Choose from Chilli Red, Mango Orange, Bumblebee Yellow, Leaf Green, Ocean Blue, Royal Purple, Calypso Pink, Granite Grey, or the standard Black, to brighten up your cover!

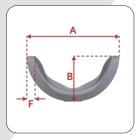
Head Support Pad Specifications Overview

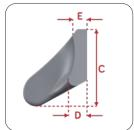






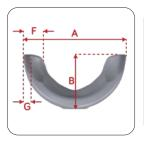


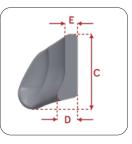




Style	Circle		Comfort		Contour	
Size	150	250	250	350	250	350
Code	1275-0011-000	1275-0012-000	1275-0031-000	1275-0032-000	1275-0021-000	1275-0022-000
Weight	295g	500g	340g	580g	225mm	280mm
Internal Width (A)	145mm	180mm	235mm	310mm	105mm	130mm
Internal Depth (B)	50mm	60mm	60mm	80mm	140mm	170mm
External Width (C)	175mm	220mm	260mm	340mm	280mm	350mm
External Depth (D)	55mm	70mm	90mm	120mm	140mm	170mm
Height (E)	145mm	185mm	125mm	165mm	165mm	210mm
Bottom Thickness (F)	45mm	60mm	45mm	60mm	35mm	50mm
Top Thickness (G)	25mm	30mm	30mm	50mm	30mm	40mm

Head Support Pad Specifications Overview

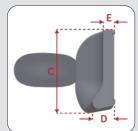












Style	Standard Lateral			
Size	Paediatric	Standard		
Code	1275-0041-000	1275-0043-000		
Weight	405g	5859		
Internal Width (A)	135mm	160mm		
Internal Depth (B)	80mm	100mm		
External Width (C)	220mm	250mm		
External Depth (D)	180mm	145mm		
Height (E)	150mm	170mm		
Bottom Thickness (F)	50mm	60mm		
Top Thickness (G)	40mm	45mm		
Thickness (H)	55mm	60mm		
Thickness (I)	30mm	30mm		
Lateral Wing Length (J)	-	-		

Extended Lateral		
Paediatric	Extended	
1275-0042-000	1275-0044-000	
485g	670g	
135mm	160mm	
120mm	140mm	
230mm	260mm	
160mm	180mm	
180mm	190mm	
50mm	60mm	
40mm	45mm	
50mm	60mm	
35mm	35mm	
-	-	

	Adjustable Lateral			
	150	250		
1275	-0061-000	1275-0062-000		
	9559	1,160g		
	145mm	180mm		
2	205mm	215mm		
	175mm	220mm		
	55mm	70mm		
	145mm	185mm		
	45mm	60mm		
	25mm	30mm		
	55mm	70mm		
	40mm	40mm		
•	155mm	155mm		

Stylo Head Support

Head Support hardware with extensive adjustability.

The Stylo Head Support has been designed to provide superior head and neck control for individuals with basic and moderate needs, through to complex postural asymmetries.

This next generation head support technology from Spex Seating provides superior adjustability and strength, with its extended links, spherical hinge joint for easy set up or ball and socket joints ensuring extra strength to endure greater impact forces. In-built adjustment possibilities allows for better positioning of the head and neck in virtually any position.









Clinical

The Stylo 130 is the perfect solution for:

- Users with mostly midline neck and head positioning
- Some children
- Those who only require head support for transportation
- Clients who have basic sitting needs but require recline or tilt-in-space throughout the day and need a head support to facilitate this position

Stylo 160 and Stylo 260 are designed for the individual who:

- Presents with increased thoracic or lumbar curvature of the spine and therefore requires the head support to be placed afar from the back support
- Presents with rotation or lateral flexion of the trunk and may require the head support to be positioned in a specific spot, offset from the back support

Ultimate and unparalleled adjustability to meet the most complex head positioning needs!

The extended adjustable links, together with ball and socket joints allow for precise head positioning as they permit the head/neck pad to be positioned virtually anywhere within its length. Increased forward reach with 130mm (Stylo 130), 160mm (Stylo 160) or 260mm (Stylo 260) available. With a simplistic yet effective design, the Stylo 130 allows 20° of adjustment in most directions, and an improved ball mount design on the Stylo 160 and Stylo 260, allows for 90° of adjustment in most directions.







One tool for all adjustments

For ease of Stylo adjustment and fine-tuning to the correct position, only one tool is required – a 5mm Hex/Allen Key.



Sturdy positioning

Machined aluminium stem design incorporates two flat edges, ensuring no stem rotation for a fixed position that won't slip. Extra strong design clamps up tightly to prevent lateral movement.



Super quick installation

Head support stem installs simply and easily into the mount, and easily removes when required.



Stylo 160

For the simple, yet adjustable and adaptable head positioning solution

Stylo 160 is crafted to achieve the best of both worlds: simplicity and ease of adjustment, yet highly adjustable and versatile.

Clever use of twin ball joints means the head pad can be orientated to where the optimal support is required, through 90° in all directions; coupled with two hinge joints that offer infinite up and down, and forward and backward adjustment. The finished product... an extremely versatile mechanism that allows true adjustment of the pad position, creating a solution that is completely adaptable to the user.

Available in flip-back option for ease of transfers.





SpexStylo

Stylo Heavy Duty Kit

This kit provides reinforcement at the shell connection and grub screws to improve the slip capacity at the ball connections.

Code: 1274-0000-HDK



Stylo Slim Mount Kit

Where space is limited, this mount ensures the Stylo hardware is still supported, without getting in the way of other equipment that may interfere, like power wheelchairs.



Code: 1274-4140-200

	Stylo 130	Stylo 160	Stylo 260
CODE	1274-1232-000	1274-1252-000	274-1282-000
FLIP-BACK CODE	N/A	1274-2252-000	1274-2282-000
HORIZONTAL FORWARD ADJUSTMENT	130mm	160mm	260mm
VERTICAL ADJUSTMENT IN MECHANISM	135mm	135mm	160mm
VERTICAL ADJUSTMENT IN STEM	145mm	145mm, 80mm for Flip-back	
SIDEWAYS ADJUSTMENT	30mm	200mm	250mm
FRONTAL ANGLE ADJUSTMENT	20°	360°	360°
SAGITTAL ANGLE ADJUSTMENT	180° top hinge 180° bottom hinge	180° top hinge + 90° top ball joint 180° bottom hinge + 90° bottom ball joint	
TRANSVERSE ANGLE ADJUSTMENT	20°	90°	90°
WEIGHT OF STYLO STEM	570 grams	915 grams (930 grams flip-back)	990 grams (1.01kg flip-back)

